FS-HLRT insert compatible with Hallertau®



Assembly Instructions

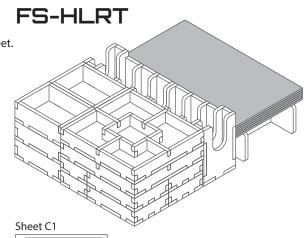
The package contains 5 sheets, two identical to the other two and one different sheet.

After assembly the trays are put in four layers in the original game box.

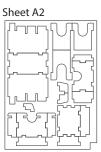
Ordinary PVA glue is required when assembling each tray.

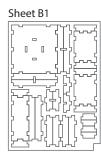
Please make sure you dry-assemble each tray correctly before gluing it together.

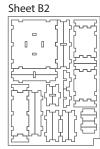
Please check www.foldedspace.net for general assembly tips.

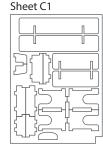


Sheet A1

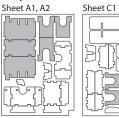


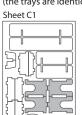




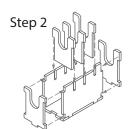


Tray 1a & 1b (the trays are identical)





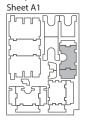


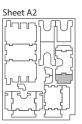


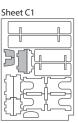
Finished tray

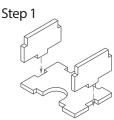


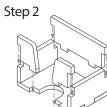
Tray 2a













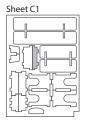
Finished tray





Tray 2b

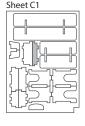


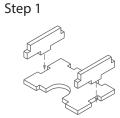








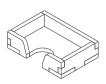




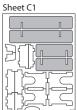
Step 2

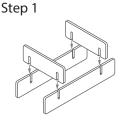


Finished tray

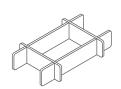


Tray 3





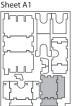
Finished tray



FS-HLRT insert compatible with Hallertau®







Sheet C1

Step 1

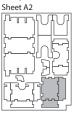


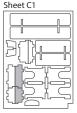
Step 3

Finished tray



Tray 4b

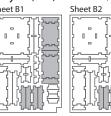




To assemble repeat steps 1-2 of Tray 4a.



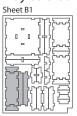
Tray 5a, 5b, 5c & 5d (the trays are identical)



To assemble repeat steps 1-2 of Tray 4a.

Finished tray

Tray 6a & 6b



Sheet B2

(the trays are identical)

To assemble repeat steps 1-2 of Tray 4a.



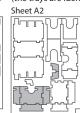
Finished tray

Finished tray

Tray 7a & 7b



(the trays are identical)




To assemble repeat steps of Tray 2a-b.



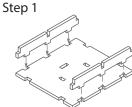


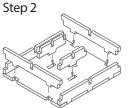
Tray 8a & 8b



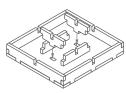
Sheet B2

(the trays are identical)

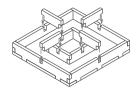




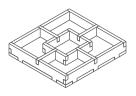
Step 3



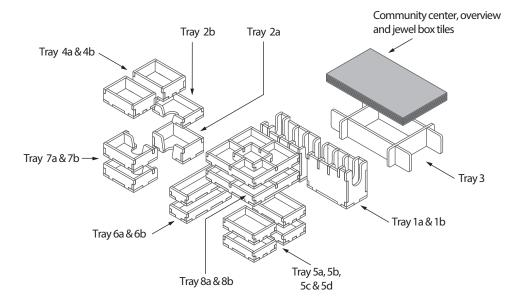
Step 4



Finished tray



FS-HLRT



Please check www.foldedspace.net for photos of this insert in use.

Tray legend:

Tray 1a - quadrant cards and three farmyard decks

Tray 1b - three gateway decks

Tray 2a - bonus cards

Tray 2b - point cards

Tray 4a - worker cubes

Tray 4b - sheep

Tray 5a, b, c, d - player pieces, each including six worker cubes

Tray 6a, b - field and tool tokens

Tray 7a, b - gateway and farmyard decks currently used for game play

Tray 8a - hides, wool, flax, milk and first player tokens

Tray 8b - barley, rye, meat, hops and clay